

Is There a PA Onboard? In-flight Medical Emergencies

Fred Wu, MHS, PA-C
Residency Program Director
Emergency Medicine PA Residency
University of California San Francisco - Fresno











Disclosures

Society of Emergency Medicine® Physician Assistants






Objectives

- Describe the epidemiology of in-flight emergencies
- List common conditions encountered during in-flight emergencies and when to consider diversion
- Describe health challenges associated with flying
- Review typical medical equipment found on domestic planes



Epidemiology

- More than 4 billion passengers flew on commercial airlines in 2017
- Estimated prevalence of in-flight emergency: 1 in 604 flights
- 24 to130 in-flight emergencies per 1 million passengers
- 260 to 1420 in-flight emergencies daily
- Diversion in 4.4% of cases



Plane Environment

- Cruising altitude usually 30,000 40,000 feet
- Expansion of closed gas-containing spaces
- Healthy passengers may have mild hypoxia
- Prolonged sitting and hypoxia → ? Venous thromboembolism

Cabin Air

- Little clinical evidence to show that cabin air is harmful
- Risk of infection due to close proximity, NOT cabin air
- Source of air
 - > Recirculated
 - "bleed air"



Aviation Medical Assistance Act

- Protects passengers who provide medical assistance from liability except when gross negligence or willful misconduct
- Must not seek compensation
- Duty to respond varies between countries

Emergency Medical Kit

- Federal Aviation Administration (FAA) required
- US vs. non-US airlines
- Automated external defibrillator (AED)
- Can usually treat:
 - **▶**Basic injuries
 - ► Mild pain
 - > Allergic reactions
 - Hypoglycemia
 - Dehydration
 - **Bronchospasm**
 - **≻**Cardiac









Table 3. Contents of Emergency Medical Kits		
	FAA-Mandated Emergency Medical Kit ^a	Additional Contents ^b
Equipment	Airways, oropharyngeal Adhesive tape, 1-in Alcohol sponges Cardiopulmonary resuscitation mask Intravenous administration set Needles Protective gloves Sphygmomanometer Stethoscope Syringes Tape scissors Tourniquet (for intravenous catheter placement) Manual resuscitation device, 3 masks Instructions on kit use	Burn dressings Cord clamps Disposable scalpel Endotracheal tubes Emergency tracheal catheter Glucometer Insulin syringe Laryngoscope blade Pulse oximeter Skin closure strips Thermometer Tourniquet (for hemorrhage control) Umbilical cord clamp Urinary catheter

Medications

Analgesic, nonnarcotic Antihistamine, 50 mg, injectable Antihistamine tablets, 25 mg Aspirin tablets, 325 mg Atropine, 0.5 mg, 5 mL Bronchodilator, inhaled Dextrose, 50%/50 mL,

injectable

Epinephrine, 1:1000, 1 mL,

injectable

Epinephrine, 1:10 000, 2 mL,

injectable

Lidocaine, 5 mL, 20 mg/mL, injectable

Nitroglycerin tablets Saline solution, 500 mL Antacid tablets

(eg, calcium carbonate) Calcium chloride Chlorphenamine

Cinnarizine

Decongestant spray Dexamethasone

Diazepam

Diclofenac sodium,

injectable

Diclofenac sodium

tablets Digoxin

Dimenhydrinate Epinephrine

autoinjector Fexofenadine

Furosemide Glucose gel

Glucagon Haloperidol

Hydrocortisone


Hyoscine Ibuprofen

Ketorolac injectable

Lorazepam Meclizine

Methylprednisolone

Metoprolol Morphine Nalbuphine Naloxone Ondansetron Oxytocin Promethazine



Ground-Based Medical Support

- Third-party organizations that provide recommendations for in-flight emergencies and preflight screening
- Radio or satellite phone communication to medical support center and airline operations
- Relay of information via pilot or direct communication

Aircraft Diversion

- Multiple factors involved
 - > Fuel
 - > Weather
 - Appropriate medical facilities
 - Appropriate landing facilities
 - >At least 30 minutes to land
 - Patients may not want to be diverted
 - Cost of diversion \$20,000 to \$725,000
 - > Who ultimately decides to divert?

Did The Delta Airlines Fuel Dump Possibly Prevent A Larger Disaster?



Michael Goldstein Contributor ①
Travel



In this image from video, Delta Air Lines Flight 89 to Shanghai, China dumps fuel over Los Angeles ... [+] ASSOCIATED PRESS

Recommended for Diversion

- Unremitting chest pain
- > Shortness of breath
- Severe abdominal pain
- > Stroke
- Persistent unresponsiveness
- Refractory seizures
- > Severe agitation



Common Conditions

- Syncope / near syncope (32.7%)
- ► Gastrointestinal (14.8%)
- Respiratory (10.1%)
- Cardiovascular (7.0%)
- Cardiac Arrest (0.2%)

PEDIATRICS/ORIGINAL RESEARCH

Characterization of In-Flight Medical Events Involving Children on Commercial Airline Flights



Alexandre T. Rotta, MD*; Paulo M. Alves, MD; Neil Nerwich, MD; Steven L. Shein, MD

*Corresponding Author. E-mail: alex.rotta@duke.edu, Twitter: @AlexRotta.

- >15.5% involved children
- 25 days 18 y.o., median age 7 y.o.
- Nausea/vomiting (33.9%), fever/chills (22.2%), allergic reaction (5.5%), abdominal pain (4.7%), gastroenteritis (4.5%)



Cardiac Arrest at 35,000 Feet

- Standard basic life support
- **>**AED
- Phone a friend (i.e. ground-based medical support)
- Consider epinephrine / lidocaine
- Consider termination of efforts after 20-30 minutes

When to Stop CPR

- Spontaneous breathing and circulation resume; or
- Unsafe to continue CPR; or
- > Too exhausted to continue; or
- Care transferred to EMS; or
- Presumed dead (CPR > 30 min, no shock advised)

Phone a friend!



Automatic External Defibrillators

- Before 1990, cardiac arrest diverts aircraft to the nearest major airport
- Since 2001, FAA mandate to carry AED
- Some have monitoring capabilities
- Limitations
 - Operator error
 - > Aircraft vibrations
 - Crew operation only



SYNCOPE / NEAR-SYNCOPE

<u> </u>		
30% of all in-flight emergencies		
Initial assessment-suspect		
☐ Vasovagal: Pale, diaphoretic, improves with simple measures in 15-30 min.		
 Cardiac cause (eg, myocardial infarction): Chest pain, dyspnea, arm or jaw pain, persistent bradycardia. 		
 Pulmonary: Dyspnea, pleuritic chest pain. 		
 Stroke: Slurred speech, facial droop, or arm weakness. 		
☐ Hypoglycemia : Diaphoretic, cool skin; assess with glucometer if available.		
Management and expected course		
☐ If unconscious ► Lie flat, elevate legs, appLy oxygen. If no pulse or signs of life, follow cardiac arrest card.		
☐ If transient syncope ➤ Supine position, elevate legs. Oral fluids with head raised if nausea absent. If improves in 15-30 min, slowly sit up and return to seat if tolerated.		
☐ If hypoglycemia ➤ Oral glucose or 25 g of dextrose 50% intravenously.		
☐ If other conditions suspected ➤ Refer to relevant card.		
☐ If no improvement or not progressing as expected ► Contact ground-based medical support for additional recommendations.		



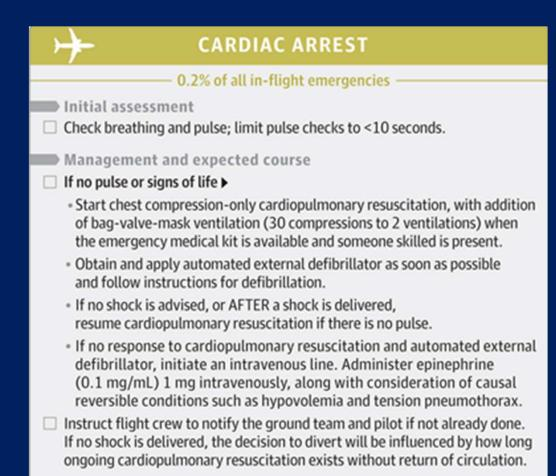
GASTROINTESTINAL ILLNESS

 15% of all in-flight emergencies Initial assessment Identify extent and timing of symptoms, including nausea, vomiting, diarrhea, bleeding, and specifics of any abdominal pain (location, quality, and severity). Management and expected course ☐ If nausea/emesis ▶ Use an oral antiemetic if available; if not tolerated, consider a parenteral antiemetic. Provide oral hydration if tolerated. Use sugar-containing liquids if symptoms of hypoglycemia. If oral intake not tolerated, consider intravenous fluids. ☐ If dyspepsia ➤ Use an antacid if available in the emergency medical kit. ☐ If diarrhea ➤ Use an antidiarrheal if available in the emergency medical kit. If patient has fever and persistent diarrhea (>14 d), contact ground-based medical support, as local public health authorities may need to be contacted at the destination. If severe abdominal pain, tenderness on examination, rigid abdomen, or blood in bodily fluid > Contact ground-based medical support for additional recommendations.



RESPIRATORY DISTRESS

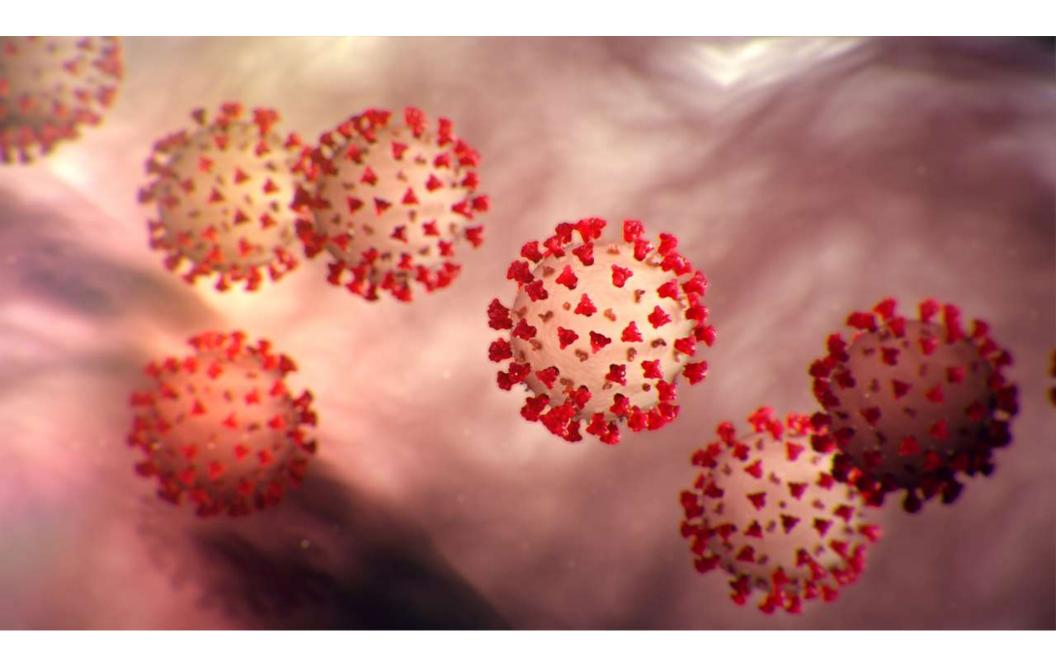
/		
10% of all in-flight emergencies		
Initial assessment		
 Identify history of respiratory disease, scuba diving, 		
extremity swelling, or infectious symptoms.		
☐ If available, check pulse oximetry.		
Management and expected course		
☐ If ongoing dyspnea or known oxygen saturation is <95% ▶		
Administer oxygen.		
 If passenger's portable oxygen concentrator fails or is not used for a patient with preexisting lung disease, consider trial of oxygen therapy. 		
 If passenger uses ≥4 L/min on the ground, the onboard oxygen supply may not be enough to reverse hypoxia. 		
 Monitor flow rate of oxygen administered; canister consumption is variable and aircraft may not have sufficient oxygen for continuous use for the duration of the flight. 		
☐ If bronchospasm ➤ Administer albuterol, 2.5 mg inhaled.		
☐ If allergic reaction ➤ Refer to allergic reaction card.		
☐ If passenger does not improve ➤ Contact ground-based medical support for additional recommendations.		



Infectious Diseases

- Outbreaks
 - > Influenza
 - Food poisoning
 - > Measles
 - **>**TB
 - **≻**Smallpox
- Risk of infection
 - Duration of flight
 - Proximity to source patient





Search

EMERGING INFECTIOUS DISEASES®

EID Journal > Volume 26 > Early Release > Main Article









ISSN: 1080-6059



A-Z Index

Disclaimer: Early release articles are not considered as final versions. Any changes will be reflected in the online version in the month the article is officially released.

Volume 26, Number 11—November 2020

Dispatch

Asymptomatic Transmission of SARS-CoV-2 on Evacuation Flight

Sung Hwan Bae, Heidi Shin, Ho-Young Koo, Seung Won Lee, Jee Myung Yang, and Dong Keon Yon⊠

Author affiliations: Soonchunhyang University College of Medicine, Seoul, South Korea (S.H. Bae); Soonchunhyang University Seoul Hospital, Seoul (S.H. Bae); Harvard Business School, Boston, Massachusetts, USA (H. Shin); Korea University College of Medicine, Seoul (H.-Y. Koo); Sejong University College of Software Convergence, Seoul (S.W. Lee); University of Ulsan College of Medicine, Seoul (J.M. Yang); Asan Medical Center, Seoul (J.M. Yang); Armed Force Medical Command, Republic of Korea Armed Forces, Seongnam, South Korea (D.K. Yon); CHA University School of Medicine, Seongnam (D.K. Yon)

Suggested citation for this article

Abstract

We conducted a cohort study in a controlled environment to measure asymptomatic transmission of severe acute respiratory syndrome coronavirus 2 on a flight from Italy to South Korea. Our results suggest that stringent global regulations are necessary for the prevention of transmission of this virus on aircraft.

Undocumented cases of severe acute respiratory syndrome coronavirus 2 (SARS-CoV-2) infection have been common during the coronavirus disease (COVID-19) global pandemic (1-3). Although inflight transmission of symptomatic COVID-19 has been well established (1,2), the evidence for transmission of asymptomatic COVID-19 on an aircraft is inconclusive. We conducted a cohort study evaluating asymptomatic passengers on a flight that carried 6 asymptomatic patients with confirmed SARS-CoV-2 infections. The Institutional Review Board of Armed Force Medical Command approved the study protocol. The ethics commission waived written informed consent because of the urgent need to collect data on COVID-19.

Tab	les

Figure

Table

Downloads

RIS [TXT - 2 KB]





Research Letter | Public Health

Assessment of SARS-CoV-2 Transmission on an International Flight and Among a Tourist Group

Sebastian Hoehl, MD: Onur Karaca; Niko Kohmer, MD: Sandra Westhaus, PhD: Jürgen Graf, MD: Udo Goetsch, MD: Sandra Ciesek, MD

Business

Virus Outbreak Tied to London-Hanoi Flight Rattles Vietnam

By <u>John Boudreau</u> and <u>Xuan Quynh Nguyen</u> March 7, 2020, 9:18 PM PST *Updated on March 8, 2020, 6:08 PM PDT*

► Government minister on Vietnam Air plane under home quarantine

Most Read

Authorities isolate a neighborhood as residents hoard food

BUSINESS

LETTERS

Lack of COVID-19 transmission on an international flight

In response to the CMAJ news article, "Communication, transparency key as Canada faces new coronavirus threat," we would like to share the public health response to the first Canadian cases of coronavirus disease 2019 (COVID-19). Case details have been published. The patients travelled from Wuhan to Guangzhou, then Guangzhou to Toronto, Canada, arriving on Jan. 22, 2020. The index patient was symptomatic with dry cough during the flight. His wife developed cough on Jan. 23. Both sets of throat and nasopharyngeal swabs collected were positive for COVID-19.

There were approximately 350 passengers on board the airplane. The public was notified through the media that the index case was symptomatic during the 15-hour flight. Close contacts included 25 individuals sitting within 2 m of the index case during the flight, flight crew members, and 1 close contact on arrival in Toronto. Close contacts received active daily contact monitoring by local public health officials for 14 days from the flight's arrival in Toronto. Passengers and crew members who were not from Ontario were referred to their home jurisdictions for follow-up. On Jan. 29, 1 close contact developed symptoms of cough; however, nasopharyngeal and throat swabs were negative for COVID-19. Non-close-contact passengers were advised to self-monitor and contact public health if they became symptomatic; 5 of these passengers became symptomatic, were tested and found by nasopharyngeal and throat swabs to be negative for COVID-19.

The United States Centers for Disease Control and Prevention recommend contact tracing 2 rows in front and behind symptomatic cases with respiratory infections owing to an elevated risk within close contact.³ However, for both severe acute respiratory syndrome–associated coronavirus (SARS-CoV) and influenza, approximately 50% of airplane transmission occurred beyond these rows.⁴

Studies of airplane transmission are commonly biased by contacts sharing exposure risks before boarding the aircraft.⁵ In our investigation, transmission may have been mitigated by mild symptoms and masking during the flight. However, the lack of secondary cases after prolonged air travel exposure supports droplet transmission, not airborne, as the likely route of spread of the COVID-19.

Kevin L. Schwartz MD MSc

Infectious disease physician, Public Health Ontario, Toronto, Ont.

Michelle Murti MD MPH

Public health physician, Public Health Ontario, Toronto, Ont.

Michael Finkelstein MD MHSc


Associate medical officer of health, Toronto Public Health, Toronto, Ont.

Jerome A. Leis MD MSc

Infectious disease physician, Sunnybrook Hospital, Toronto, Ont.

Alanna Fitzgerald-Husek MD MPH

Associate medical officer of health, York Region Public Health, Newmarket, Ont.



"CDC recommends that you do not travel at this time."

"Masks are required on planes, buses, trains, and other forms of public transportation traveling into, within, or out of the United States and in U.S. transportation hubs such as airports and stations."

COVID-19: TESTING BEFORE TRAVEL


Get tested no more than 3 days before you travel.
Postpone travel if you are waiting for test results.
Watch for symptoms of COVID-19.

If you test POSITIVE or develop symptoms of COVID-19...

Keep a copy of your test results and others from getting COVID-19

Take precautions to protect yourself and others from getting COVID-19

To NOT travel is limmediately isolate yourself recommendations

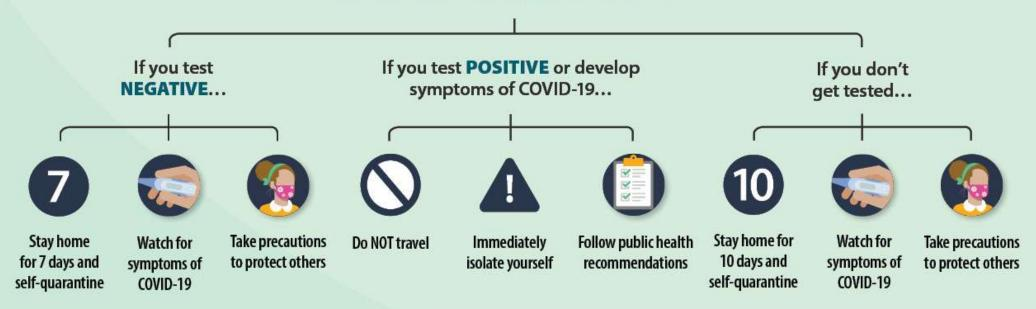


If you fly to the US from a foreign country, you **must** provide a negative COVID-19 test result or documentation of recovery from COVID-19 before boarding your flight.

www.cdc.gov/covid19travel

COVID-19: TESTING <u>AFTER</u> TRAVEL

Get tested 3-5 days after you travel.





If you fly to the US from a foreign country, you **must** provide a negative COVID-19 test result or documentation of recovery from COVID-19 before boarding your flight.

www.cdc.gov/covid19travel









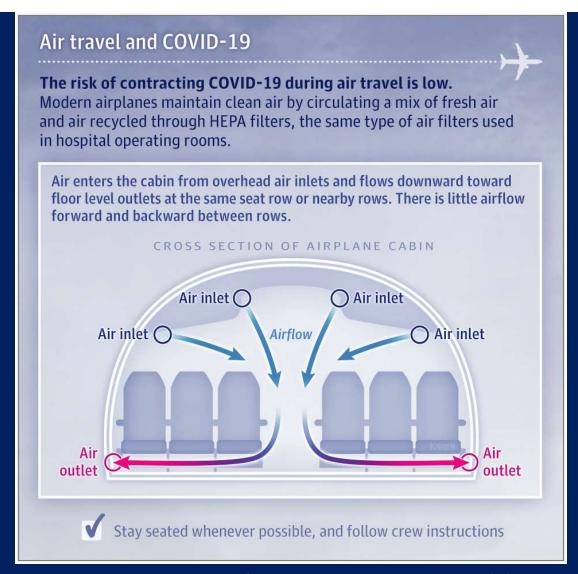
DELTA











General Approach – What Will YOU Do?

- Identify yourself
- Should you volunteer?
- What is your role?
- Obtain patient consent

- Perform a H&P
- Obtain Vitals
- Request specialized help
- Stay within your scope

Phone a friend!



Prevention

- Hydration
- Medical clearance to fly
- Personal medications



Summary

- You are protected while providing care on flights
- All flights should have emergency medical equipment
- You are not alone phone a friend



Thank You

frederick.wu@ucsf.edu

